

VEHICLE-MOUNTED COMPUTERS

Configuration & Accessories Guide

VC80x, VC8300 8", VC8300 10"

Zebra Vehicle Mounted Computers

Product Family









Windows CE

Android

Focus on Android





	VC8300 8"	VC8300 10"	
Display	Half	Full	
Platform	Qualcomm SD660	Qualcomm SD660	
Keyboard	Integrated	External / Virtual	
Features	 Unique feature set for continuous operations in freezers, cold storage and condensing environments Multiple mounting options, A 10-second quick release mount 		

Vehicle Mounted Computers

Configuration & Accessories Guide

- The Zebra Technologies portfolio of accessories extends the capabilities of your VC80x or VC8300, and enables you to lower the cost of ownership of your Zebra mobile computer.
- This simple step-by-step guide is designed to assist you with the selection of your accessories based on your needs and use of the computers.





VEHICLE-MOUNTED COMPUTERS

Install Illustration

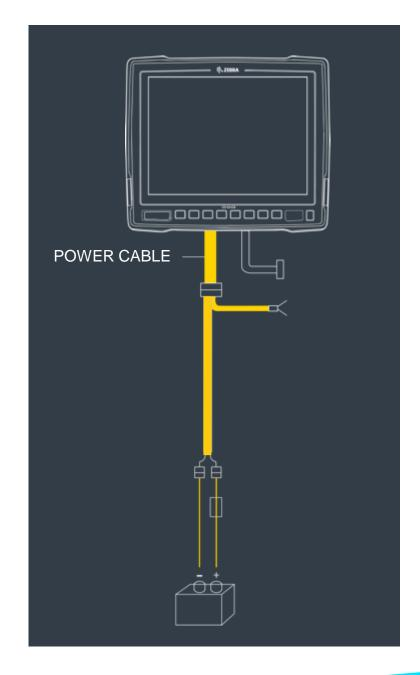
STEP	ACCESSORY	SLIDE
1	Power Supplies & Cables	5-11
2	Mounts	12-15
3	Scanners	16-18
4	Keyboards	19
5	Antennas	20
6	Voice	21
7	Miscellaneous	22
8	Service Parts	23



Step 1: Power Supplies and Cables

Choose from multiple installation cases

- Plug into an AC wall outlet:
 Slide 6
- Plug into the Vehicle's DC power: Slides 10-14







Power Supplies & Cables

POWERED BY PLUGGING INTO AN AC WALL OUTLET



AC POWER CABLE| ID: 23844-00-00R

US AC line cord, 7.5 feet long, grounded, three wire for the AC power supply PS1450. Associated Countries: United States.

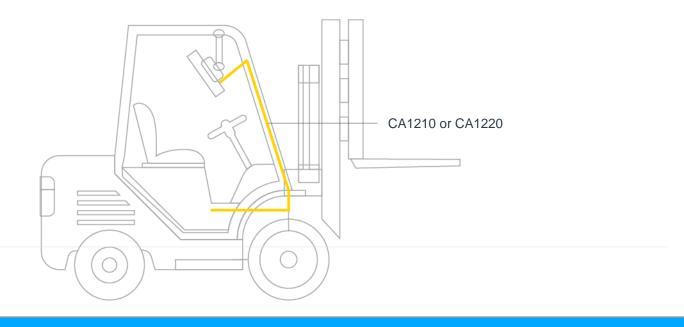


AC POWER SUPPLY | ID: PS1450

100/240 VAC Power Supply, 12V, 6A, order AC cable separate

(| | | |

Power Supplies & Cables



VEHICLE MOUNT (AC POWER SUPPLY IS INSIDE THE COMPUTER)



DC POWER CABLE | ID: CA1210

Power Extension Cable, DC, 6', waterproof



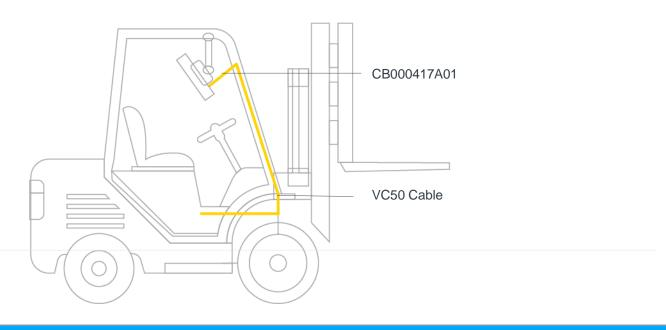
DC POWER CABLE | ID: CA1220

Power Extension Cable DC, 6', waterproof - Includes ignition sense feature

Pick one

(U

Power Supplies & Cables

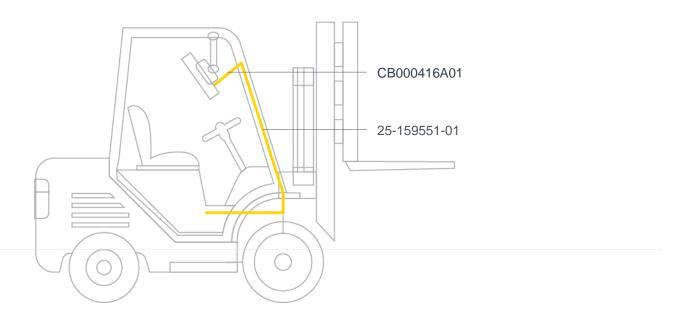


VEHICLE MOUNT (WHEN REPLACING VC50 AND REUSING THE VC50 DC POWER CABLE)

POWER ADAPTER CABLE | ID: CB000417A01
DC Power Adapter to VC50

(H)

Power Supplies & Cables



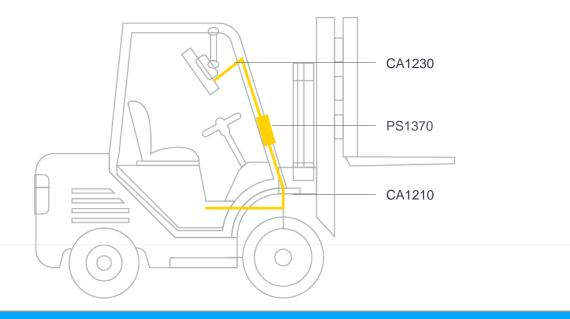
VEHICLE MOUNT (WHEN REPLACING VC70 AND REUSING THE VC70 DC POWER CABLE)

POWER ADAPTER CABLE | ID: CB000416A01

DC Power Adapter to VC70



Power Supplies & Cables



VEHICLE MOUNT (WITH PRE-REGULATOR TO DECREASE VOLTAGE - FOR TRUCKS WITH BATTERIES GREATER THAN 48V)

Buy all three

DC POWER CABLE | ID: CA1230

Power extension cable for pre-regulator with ignition sense



PRE-REGULATOR | ID: PS1370

Pre-Regulator, 24 - 90 VDC in, 15 VDC out, 90 W

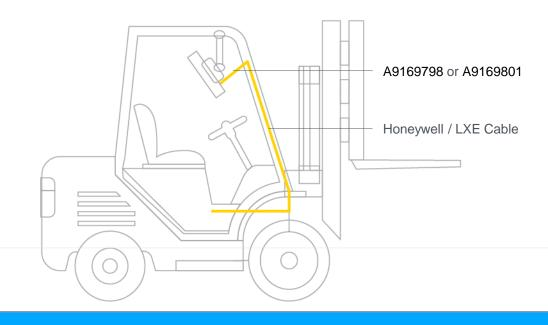


DC POWER CABLE | ID: CA1210

Power Extension Cable, DC, 6', waterproof

(H)

Power Supplies & Cables



VEHICLE MOUNT (WHEN REPLACING A HONEYWELL/LXE VC AND REUSING THE DC POWER CABLE)



POWER ADAPTER CABLE | ID: A9169798

Adapter CPC to LXE/Honeywell VX8, VX9, VM1, VM2 AND VM3 DC Power Extension Cable



POWER AND SCREEN BLANKING ADAPTER CABLE | ID: A9169801

Adapter CPC and serial to LXE VX8 and VX9 DC Power Extension and Screen Blanking Cable

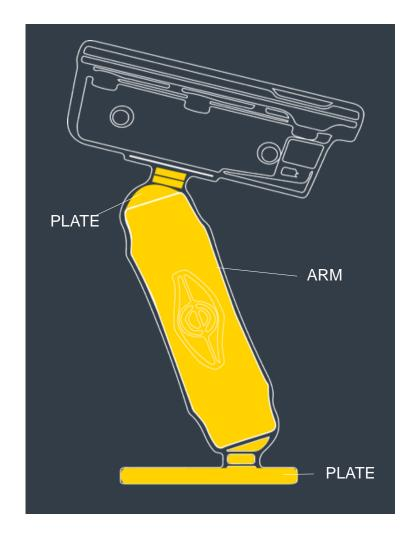
Step 2:

Mounts

Choose the following:

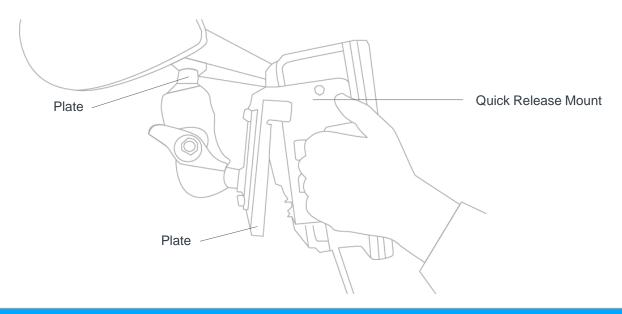
- RAM Mount
- Quick-Release Mount
- U-Mount
- Adapter brackets for legacy VCs





Step 2: Mounts





DO YOU NEED A RAM MOUNT or A QUICK RELEASE MOUNT		
17	QUICK RELEASE MOUNT ID: MT4200 Quick release mount. Attaches to the side of the computer and includes Mounting Plate (MT4205) that attaches to forklift	
47	PLATE ID: MT4205 Mounting plate for MT4200, Quick Release Mount, needed if you have one computer for multiple trucks	
•	PLATE ID: MT3501 VESA plate (for 4" or 12" RAM arm), Can also be attached to Quick Release Mount Plate (MT4205)	
2	PLATE ID: MT4510 RAM 2"x3" rectangular base with 2.25" rubber ball. Can be attached directly to VC80x and VC8300	

Step 2:

Mounts







DO YOU REPLACE A LEGACY ZEBRA OR HONEYWELL/LXE VC?

30	-	
10	٠	

ADAPTER FOR VC50 U-MOUNT

ID: MNT-VC80-ADPA1-1

The adapter brackets for the VC50 U-Mount can be used to replace a VC50 by a VH10, VC80, VC80x or a VC8300 and reuse the existing U-Mount.



U-MOUNT, WITH VC70 U-MOUNT HOLE PATTERN | ID: K

ID: KT-U-MOUNT-VC80-R

The VC80 Series U-Mount is smaller than the one for the VC50 and has several mounting holes which allow drop-in replacements of VC70, and DLoG U-Mounts. It provides step less tilting of the VC and comes with the VC50 adapters.



ADAPTER FOR HONEYWELL U-MOUNT

| **ID**: MNT-VC80-ADPB1-1

The adapter brackets for the Honeywell U-Mount can be used to replace a Honeywell/LXE VC by a VH10, VC80, VC80x or a VC8300 and reuse the existing U-Mount (Honeywell part number VM1010BRKTKIT).

Step 2: Mounts

DEPENDING ON THE VEHICLE, BELOW ARE THE RAM FIXED MOUNTING OPTIONS TO THE COMPUTER AND/OR THE VEHICLE.			
	ARM ID: MT4301 RAM mount, 4" arm		
1	ARM ID: MT4302 RAM mount, 12" arm		
\	PLATE ID: MT3501 VESA plate (for 4" or 12" RAM arm), Can also be attached to Quick Release Mount Plate (MT4205)		
2	PLATE ID: MT3502 Round plate (for 4" or 12" RAM arm), Uses smaller footprint than MT3501 VESA Plate		
170	BASE ID: MT3505 Clamp base (for 4" or 12" RAM arm), 2" max. width		
N.	BASE ID: MT3507 Clamp base (for 4" or 12" RAM arm), 3" max. width		
121	BASE ID: MT3509 Rail base (for 4" or 12" RAM arm), 1-1/4" to 1-7/8"		
2	BASE ID: MT3510 Rail base (for 4" or 12" RAM arm), 2" to 2 1/2"		
•	BASE ID: MT4510 RAM 2"x3" rectangular base with 2.25" rubber ball		

Step 3:

Scanners

- When shopping for scanner cables, choose between coiled or straight for your scanner and between an RS232 or USB plug.
- Scanner Cables for LI/DS36XX
- Scanner cables for LS/DS 34XX/35XX
- Scanner holders





Step 3: Scanners



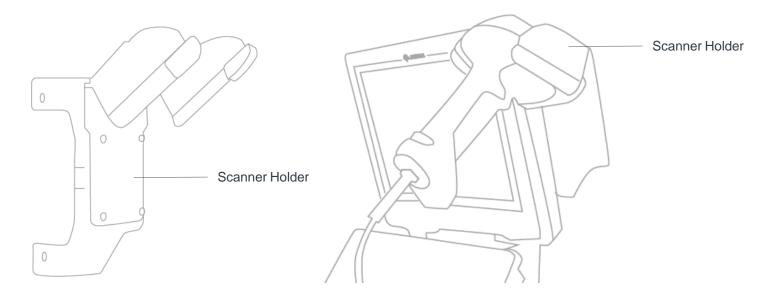
	LI/DS36XXXX SCANNER CABLES	
	RS232 ID: CBA-R71-C09ZAR Cable - RS232: DB9 Female Connector, 9ft (2.8m) Coiled, Power Pin 9	
Photo Not Available	RS232 ID: CBA-RF2-C09ZAR Cable - RS232: DB9 Female Connector, 9ft (2.8m) Coiled, Power Pin 9, -30C	
	SHIELDED USB ID: CBA-U46-S07ZAR Cable - Shielded USB: Series A Connector, 7ft. (2m), Straight, BC 1.2	
	SHIELDED USB ID: CBA-U47-S15ZAR Cable - Shielded USB: Series A Connector, 15ft. (4.6m), Straight, BC 1.2	
Photo Not Available	SHIELDED USB ID: CBA-UF1-S07ZAR Cable - Shielded USB: Series A Connector, 7ft. (2m), Straight, BC 1.2, -30C	

	LS/DS 34XX/35XX	SCANNER CABLES	
Photo Not Available	RS232 ID: CBA-R37-C09ZBR Cable - RS232: DB9 Female Connector, 9ft (2.8m) Coiled, Power Pin 9, with TTL Current Limit Protection		
	USB ID: CBA-U09-C15ZAR Cable - USB: Series A Connector, 15ft. (4.6m) Coiled		
	SHIELDED USB ID: CBA-U01-S07ZAR Cable - Shielded USB: Series A Connector, 7ft. (2m), Straight, BC 1.2		
Photo Not Available	SHIELDED USB ID: CBA-U10-S Cable - Shielded USB: Series A Conne	U10-S15ZAR A Connector, 15ft. (4.6m), Straight, BC 1.2	

Step 3:



Scanner Holders





SCANNER HOLDER | ID: KT-SCANMNT-VC80-R

Side mounted holder for scanner. For LS34x8 add LS35x8

Step 4:

Keyboards, Keyboard Cables and Keyboard Mounting Options

	KEYBOARD ID: KYBD-QW-VC-01 VC USB Keyboard QWERTY
######################################	KEYBOARD ID: KYBD-AZ-VC-01 VC USB Keyboard AZERTY
0 1 1 0 1 0 0 0 0 0 0 0 0 0 0 0 0 0 0 0	KEYBOARD ID: KYBD-QW-VC80-S-1 USB Keyboard QWERTY with 22 cm cable for VC80/VC80x/VC8300
	KEYBOARD ID: KYBD-QW-VC80-L-1 USB Keyboard QWERTY with 300 cm cable for VC80/VC80x/VC8300
	KEYBOARD CABLE ID: CBL-VC80-KBUS1-01 22 cm VC80 Series USB cable for heated Keyboard
O	KEYBOARD CABLE ID: CBL-VC80-KBUS2-01 300 cm VC80 Series USB cable for heated Keyboard
¥ 3.	KEYBOARD TRAY ID: KT-KYBDTRAY-VC80-R QWERTY/AZERTY Keyboard mounting tray. Includes tilting arms, knobs and screws.

Step 5:

?

Antennas



ANTENNA | ID: 20667-002

Whip antenna (stubby), 802.11 b/g - dipole 2 dBi reverse polarity SMA connector



ANTENNA | ID: AN2010

Antenna, dual band, 802.11 a/b/g/n, 2 dBi, RPSMA connector, magnetic mount, 2.9m



ANTENNA | ID: AN2020

Antenna, 2.4 GHz, 802.11 b/g, 5 dBi, RPSMA connector, magnetic mount, 2.9m



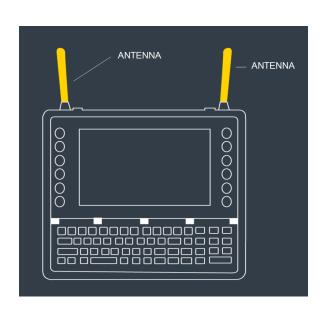
ANTENNA | ID: AN2030

Whip antenna (stubby), dual band, 802.11 a/b/g/n, 2.4GHz 2dBi, 5GHz 3.7 dBi, RPSMA connector, WiFi



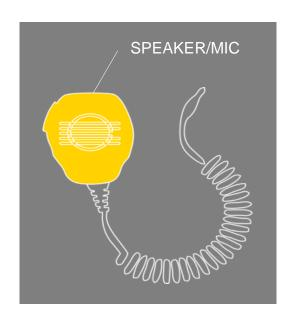
RIGHT ANGLE ADAPTER | ID: AR1000

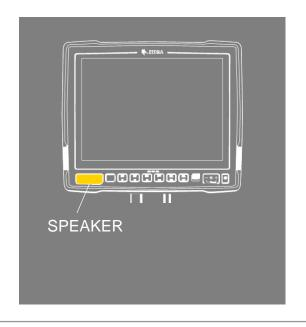
Right Angle SMA reverse polarity plug-jack Adapter



Step 6: Voice









SPEAKER/MIC | **ID:** M1000

Speaker/Mic with push-to-talk function

Step 7:



Miscellaneous

	ID: SL0001 Stylus and Stylus Holder
	ID: VA6200 8" Screen Protector Pack of 3
Photo Not Available	ID: KT-SPRTCT-VC70-05R 10" Screen Protector Pack of 5
	ID: CA1300 Screen blanking cable (DB9 to open wires)
Photo Not Available	ID: KT-AREFL-VC83-8-1 Anti Reflection Foil for VC8300 8"

Step 8:

Service Parts

SERVICE PARTS		10.00 10.00		
	ID: KT-VC80-BTRY1-01 Spare Battery	•	•	•
	ID: SPR-SMA-DC-10 SMA antenna connector dust caps, pack of 10	•	•	
Photo Not Available	ID: VC83KYBD-QW-SP-01 QWERTY Keypad Spare Elastomer		•	
Photo Not Available	ID: VC83KYBD-AZ-SP-01 AZERTY Keypad Spare Elastomer		•	
Photo Not Available	ID: KYBD-QW-VC-01 QWERTY Spare Elastomer for VC USB Keyboard			•
Photo Not Available	ID: KYBD-AZ-VC-01 AZERTY Spare Elastomer for VC USB Keyboard			•