




One Environment, Various Machine Vision Solutions

Jakub Cieplak

Application Engineer





Aurora VisionTM Software products for machine vision



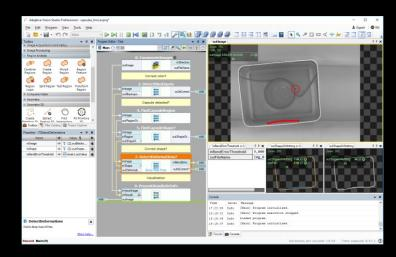
Product portfolio



Aurora Vision offers a comprehensive range of software products for image analysis

Studio

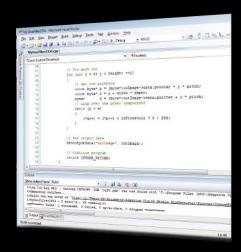
Graphical, dataflow-based environment for rapid development



Designed for the needs of machine vision engineers. Highly powerful and intuitive at the same time.

Library


For C++ and .NET



A set of ready-to-use functions for C++ and .NET programming. Simple, modern and highly optimized for multi-threaded execution.

Deep Learning

Sample-based training



A set of seven ready-made tools based on deep learning technology.

No programming skills are required.

Value Proposition

Why Zebra Aurora Vision?



- Rapid development significantly faster compared to low-level programming
- Easy-to-use, graphical programming environment
- But still so powerful over 3000 reliable, field-tested tools optimized for demanding applications
- Mature solution all tools have been implemented and developed for the last 16 years
- Hardware-agnostic support for most cameras available on the market as well as 3D scanners
- Available for multiple platforms































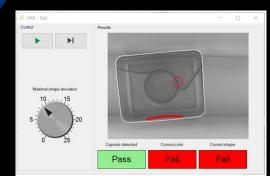
All-in-one development platform

Reduce your time to market by taking advantage of user-friendly and hardware-agnostic software









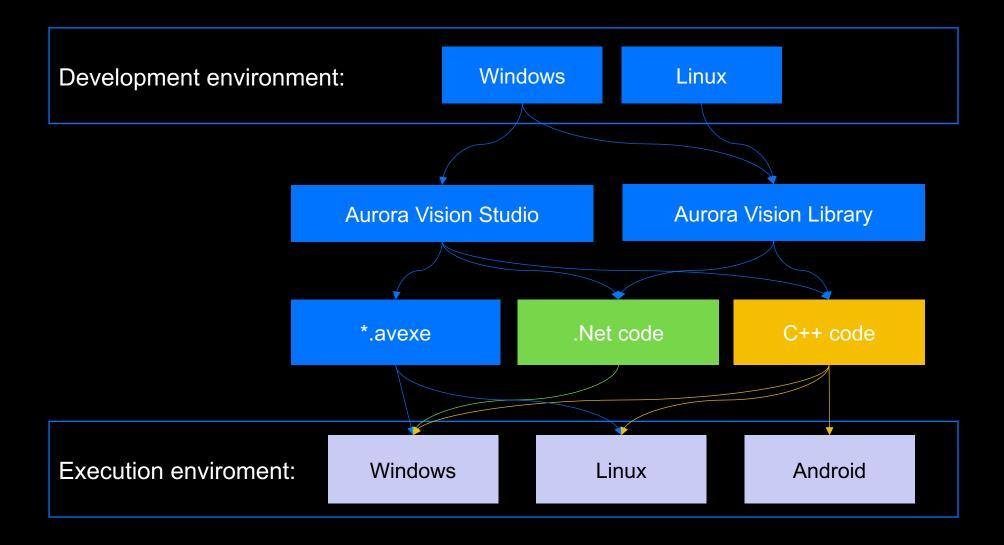






Multiple platforms supported

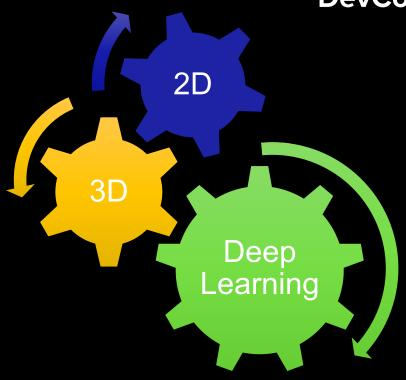





Multiple technologies in one environment

Zebra DevCon 2023

- Traditional 2D inspections
- Tools to analyse 3D data
- Powerful deep learning algorithms
- All those technologies can be easily connected to work together




























Different data types can be easily converted and used interchangeably

3D




120 90 60 30 0

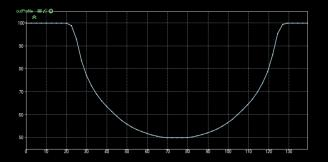


2D



1D

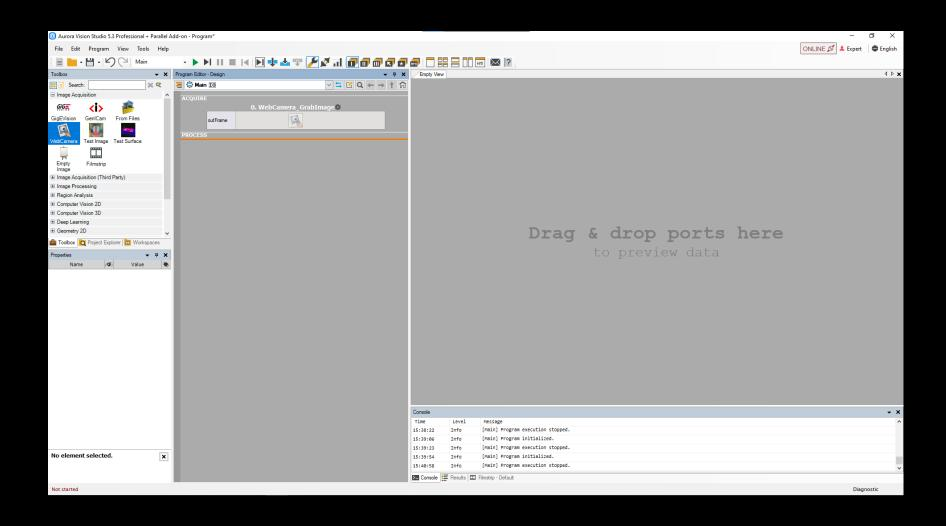




Aurora Vision Studio

Overview - hands on







Deep Learning

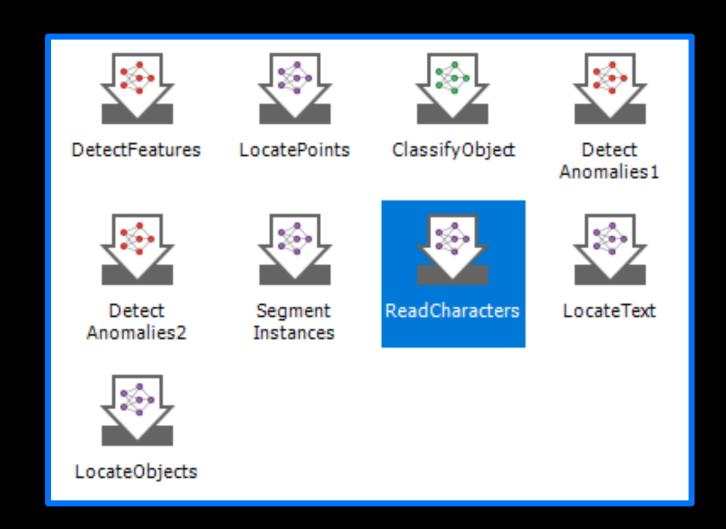


Deep Learning



Available Deep Learning tools:

- Detect Features
- Locate Points
- Classify Object
- Detect Anomalies
- Segment Instances
- Locate Objects
- Locate Text
- Read Characters



Detect Features



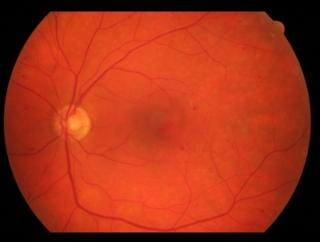
Feature Detection

Also known as *supervised* defect detection.

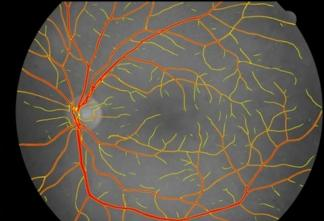
The user carefully marks pixels corresponding to defects on the training images. The tool then learns to distinguish defects or other specific features by looking for their key characteristics automatically extracted with convolutional layers of the neural network that works under the hood.

- Very good accuracy
- Laborious labelling process










Locate Points




Point Location

Quick and easy object detection tool that looks for characteristic points on the input image.

- Data labeling is easy (one click per object)
- Detects a point, not a region
- Relatively fast execution







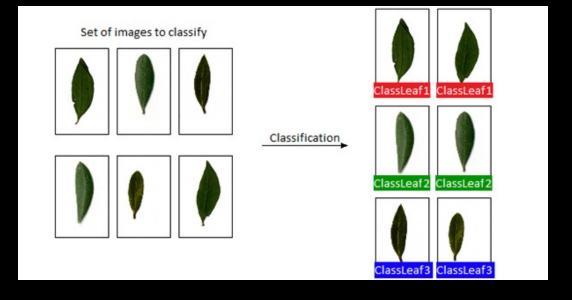
Classify Object




Object Classification

Whole image classification is the most basic deep learning tool. The tool analyzes an entire image and provides a name for the most prominent object in the scene.

- Simple and very easy to use
- Separates up to 50 object classes in industrial applications effectively





Detect Anomalies




Anomaly Detection

In Anomaly Detection there is no specific definition of a defect—the tool is trained with Good samples and then looks for deviations of any kind. From the machine learning point of view it is a more difficult task as the neural network is not able to infer knowledge from sample defects.



- Very easy to use
- Users do not need to provide definitions of defects
- Detects any unexpected product deviations













Segment Instances




Instance Segmentation


This tool simultaneously detects and classifies several objects on the input image. And it is not only a bounding rectangle of an object that is detected but a complete mask which then can be used for further processing.

- Laborious labeling process
- Robust against touching and intersecting objects
- Highly effective for a wide variety of object types









Locate Objects



Object location

This tool is used to locate and classify one or multiple objects within an image. The result of this technique is a list of rectangles bounding the predicted objects with corresponding class predictions and confidence scores.

- Allows to train multiple classes
- Provides object location and orientation





Locate Text




Text location

This tool is used to locate text on images. The result is a list of rectangles bounding text characters. Often used to detect character orientation before reading the actual writing.

- Pre-trained, ready-to-use without any training
- A good starting point for OCR algorithms







Read Characters



Character identification

This tool is used to locate individual characters and detect appropriate symbols.

- Pre-trained, ready to use without any training
- Extremely robust




Complex backgrounds



Blurred text



Reflective surfaces



Low quality prints

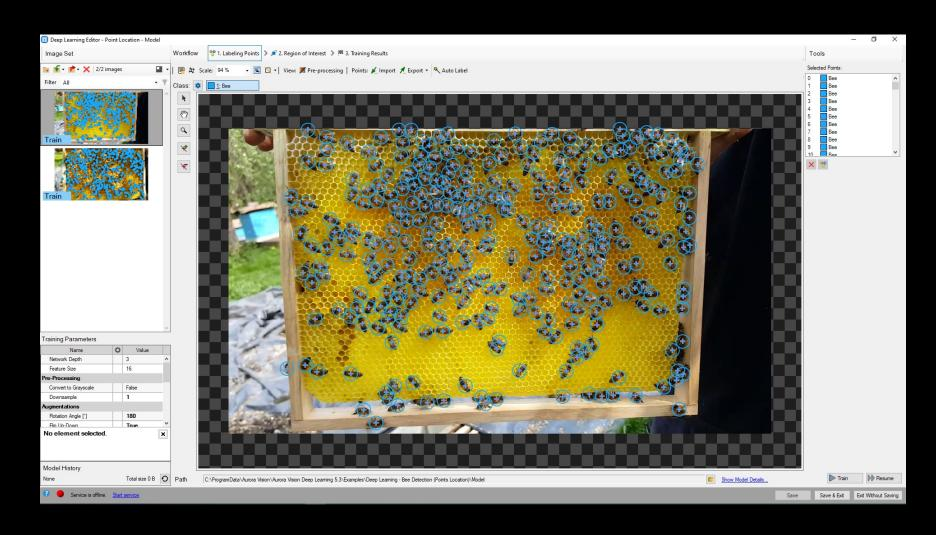





Aurora Vision Studio

Deep learning – hands on overview







Questions





Thank You

ZEBRA and the stylized Zebra head are trademarks of Zebra Technologies Corp., registered in many jurisdictions worldwide. All other trademarks are the property of their respective owners. ©2023 Zebra Technologies Corp. and/or its affiliates. All rights reserved.